EROS

Community Metrics Report

Tully Foote & Katherine Scott Reporting on August 2020

Comparisons are to July 2019 Report

Contents

Awareness Metrics Membership Metrics Engagement Metrics Code Metrics

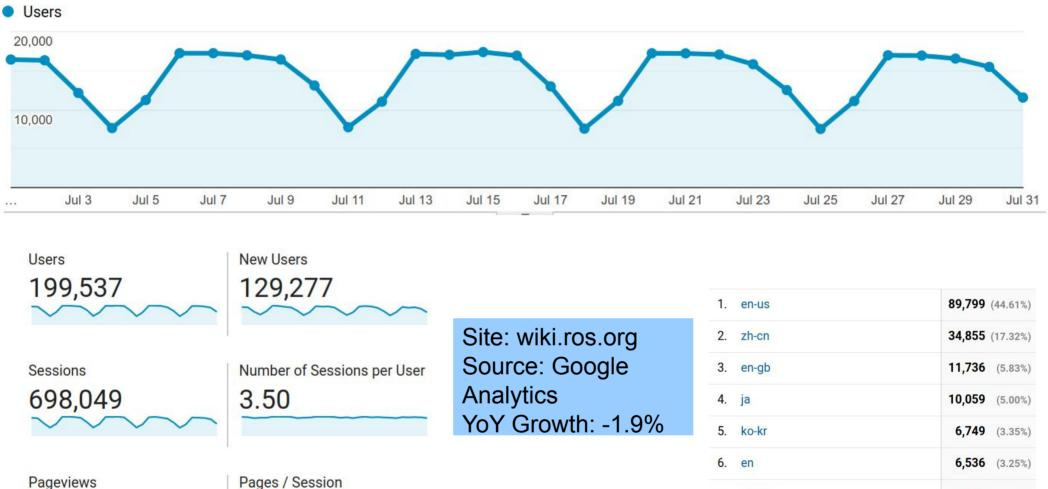
Source: Metrics categories borrowed from Dawn Foster of MeeGo: http://wiki.meego.com/Metrics

Awareness Metrics

Discovering the community, learning more about it (potential community members)

ros.org: Visitors & Page Views

wiki.ros.org Visitors: July 2020



7. zh-tw

8. de-de

9. de

10. ja-jp

4,038 (2.01%)

3,931 (1.95%)

3,546 (1.76%)

2,796 (1.39%)

Avg. Session Duration
00:06:07

2.90

Bounce Rate

50.38%

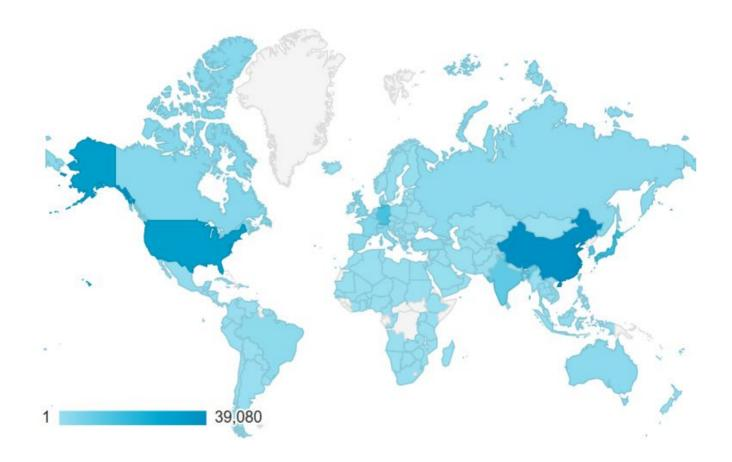
2,026,515

wiki.ros.org YoY Visitors: July 2020

line Trans (1)	Acquisition			Behavior		
User Type 🕜	Users ? 🗸	New Users ?	Sessions ?	Bounce Rate ②	Pages / Session (?)	Avg. Session Duration
	0.48% 	1.96% 	1.01% • 698,049 vs 705,164	5.37% 	9.09% + 2.90 vs 3.19	8.05%
1. New Visitor						
Jul 1, 2020 - Jul 31, 2020	130,233 (52.71%)	129,811 (100.00%)	129,811 (18.60%)	57.38%	2.54	00:03:50
Jul 3, 2019 - Aug 2, 2019	127,556 (52.01%)	127,311 (100.00%)	127,311 (18.05%)	56.90%	2.69	00:04:04
% Change	2.10%	1.96%	1.96%	0.85%	-5.44%	-5.63%
2. Returning Visitor						
Jul 1, 2020 - Jul 31, 2020	116,824 (47.29%)	0 (0.00%)	568,238 (81.40%)	48.77%	2.99	00:06:38
Jul 3, 2019 - Aug 2, 2019	117,701 (47.99%)	0 (0.00%)	577,853 (81.95%)	45.81%	3.30	00:07:13
% Change	-0.75%	0.00%	-1.66%	6.48%	-9.65%	-8.09%

wiki.ros.org visitor locations:

			(122,0077
1.	12	China	39,080	(19.26%)
2.		United States	31,853	(15.70%)
3.	٠	Japan	16,766	(8.26%)
4.		Germany	14,521	(7.16%)
5.	:=:	South Korea	12,583	(6.20%)
6.	-	India	10,700	(5.27%)
7.		Taiwan	<mark>5,904</mark>	(2.91%)
8.		United Kingdom	<mark>4,15</mark> 0	(2.05%)
9.		France	3,994	(1.97%)
10.		Singapore	<mark>3,8</mark> 81	(1.91%)
11.	•	Canada	3,748	(1.85%)
12.		Italy	<mark>3,59</mark> 0	(1.77%)
13.	÷	Hong Kong	3,509	(1.73%)
14.	1	Spain	2,936	(1.45%)
15.	-	Russia	2,820	(1.39%)
16.		Australia	2,782	(1.37%)
17.	6	Turkey	<mark>2,39</mark> 3	(1.18%)
18.		Brazil	2,285	(1.13%)
19.		Netherlands	1,950	(0.96%)
20.		Thailand	1,912	(0.94%)
21.	-	Philippines	1,845	(0.91%)
22.		Poland	1,594	(0.79%)
23.	×	Vietnam	1,477	(0.73%)
24.	8	Mexico	1,430	(0.70%)



Source: Google Analytics Site: wiki.ros.org in July 2020

Public wiki.ros.org Mirrors

- Asia:
 - Singapore
 - China
 - Tokyo, Japan
 - Ho Chi Minh, Vietnam
- Europe:
 - Ireland
 - Freiburg, Germany
 - Barcelona, Catalonia

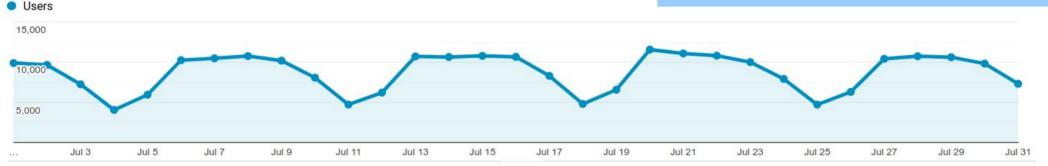
This report does not include data from these mirrors.

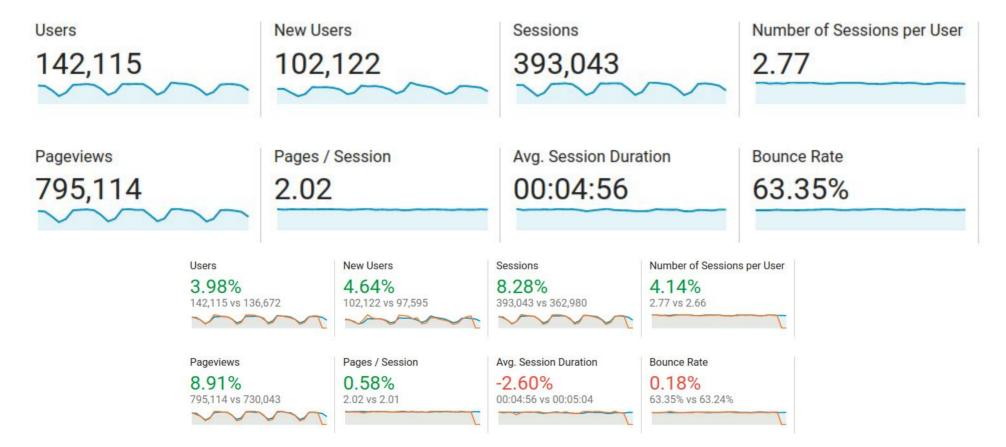
Source: http://wiki.ros.org/Mirrors

- North America:
 - College Park, Maryland
 - Saint Louis, Massachusetts
 - Potsdam, New York
- South America
 - Sao Paulo, Brazil

answers.ros.org visitors: July 2020

answers.ros.org Source: Google Analytics YoY Growth: 3.98%



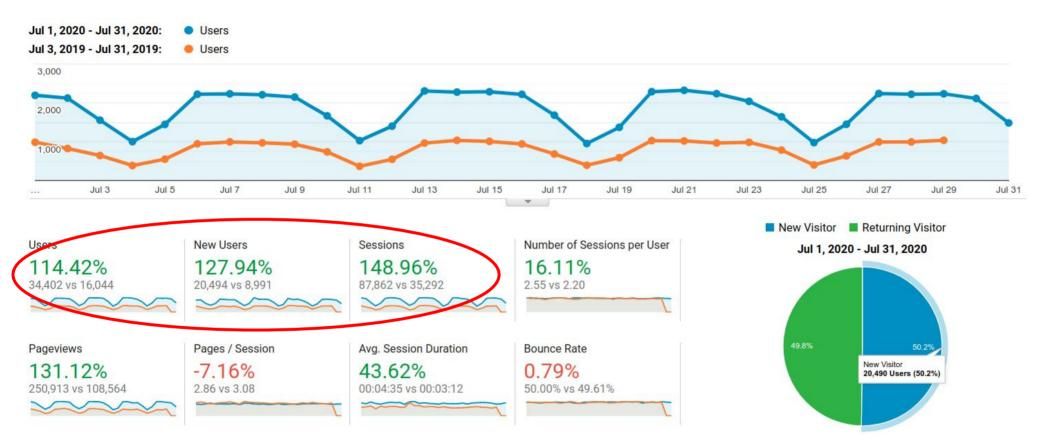


index.ros.org visitors: July 2020





index.ros.org Year Over Year: July 2020



discourse.ros.org Visitors July 2020



discourse.ros.org Visitors YoY July 2020



Membership Metrics

Taking the time to sign up and join the community (passive and active community members)

Community Resource Membership

- discourse.ros.org users
 - 5.6k (33% increase)
- wiki.ros.org users:
 - 2019 ⇒ 2020
 - 8,473 ⇒ 9,148 (~8% increase)
- answers.ros.org users:
 - 40,530 (19% increase)

Sources: MailMan, MoinMoin, askbot, Discourse Sampled: 2020-08-20

Engagement Metrics

Interacting with other community members (active community members)

wiki.ros.org: activity in July 2020

- Wiki pages:
 - 17,488 ⇒ 16542(-5.4% YoY)
 - This is due to removing cruft/spam
- Wiki page edits:
 - 21.8 / day (-9.5% YoY)
- Wiki page views:
 - 2019 ⇒ 2020
 - 2,374,659 ⇒ 2,026,525 (-12.18%)

Source: MoinMoin, Google Analyics (sampled 2020-08-24)

answers.ros.org: activity

- Between $2019 \Rightarrow 2020$
- Total Questions:
 - 48,222 ⇒ 54,205 (12.4% increase)
- Answered Questions:
 - 32,605 ⇒ 34,256 (5% increase)
- New questions in July:
 - 677 ⇒ 726
 - 21.8 / day ⇒ 23.4 / day
 - 7.2% Increase

Source: answers.ros.org Sampled: 2020-08-24

discourse.ros.org activity

	2020	네 Site Statistics		2019	atistics	<u>III</u> Site Sta
All Time	t 7 Last 30	Last 7	All Time	Last 30	Last 7	
4.4k	104	Topics 30	3.1k	95	26	Topics
38.8k) 1.2k	Posts 290	24.0k	912	208	Posts
5.7k	194	Users 54	4.2k	140	42	Users
3 <u></u>	947	Active 519 Users		682	375	Active Users
17.6k	984	Likes 263	7.9k	363	106	Likes
		Users 519	 7.9k			Users

Source: http://discourse.ros.org/about Sampled: 2020-08-23

Code Metrics

Engaging with the ROS project at a code level (developers and users)

Binary Downloads

	July 2019	July 2020	YoY Change
	55077	00400	55.040(
Total Packages	55277	86128	55.81%
Diff Pkgs	11403	16044	40.70%
Deb Downloads	20645089	38554145	86.75%
Unique Visitors	437,687	714,247	63.19%

Source: Apache2, counting only downloads from the main repository (not the testing repository, shadow-fixed, or mirrors) Some server logs may have been lost prior to analysis.

Top 20 Downloaded Packages Direct downloads from packages.ros.org - July 2020

2020 Rank	Package Name	2020 Downloads	2019 Downloads	YoY % Change
	python-catkin-pkg-modules	176359	83507	111.19%
2	python-catkin-pkg	174668	82976	110.50%
3	python-rospkg-modules	169937	73874	130.04%
4	python-rospkg	169401	73853	129.38%
5	python-rosdistro-modules	150564	73370	105.21%
6	python-rosdistro	150008	73468	104.18%
7	python-rosdep-modules	132648	73874	79.56%
8	python-rosdep	131927	75091	75.69%
9	ros-melodic-python-qt-binding	116712	23863	389.09%
10	ros-melodic-rviz	114501	22895	400.11%
11	ros-melodic-qt-gui	108777	19749	450.80%
12	ros-melodic-rqt-gui	108661	19003	471.81%
13	ros-melodic-rqt-gui-py	107082	18418	481.40%
14	ros-melodic-rqt-py-common	102931	17778	478.98%
15	ros-melodic-qt-gui-cpp	102593	17919	472.54%
16	ros-melodic-rqt-logger-level	102078	17443	485.21%
17	ros-melodic-rqt-console	102002	17437	484.97%
18	ros-melodic-rqt-gui-cpp	101900	17074	496.81%
19	ros-melodic-rqt-reconfigure	101209	17389	482.03%
20	ros-melodic-qt-gui-py-common	100917	17001	493.59%

Downloads by architecture Direct downloads from packages.ros.org - July 2020

Results larger than 0.001%

Arch	2019 %	2020 %	YoY Change
i386	0.93	0.34	-0.59
amd64	87.24	87.35	0.11
armhf	2.6	1	-1.6
arm64	4.29	4.38	0.09
source	0	0	0

Downloads by architecture Direct downloads from packages.ros.org - July 2020

Results larger than 0.001%

Arch	2019 %	2020 %	YoY Change
bionic_amd64	25.3	54.96	29.66
bionic_arm64	2.43	3.63	1.2
bionic_armhf	0.82	0.49	-0.33
buster_amd64	N/A	0.12	0.12
buster_arm64	N/A	0.02	0.02
focal_amd64	N/A	6.60	6.60
focal_arm64	N/A	0.36	0.36
focal_armhf	N/A	0.05	0.05
precise_amd64	0.05	0.06	0.01
stretch_amd64	0.38	0.15	-0.23
stretch_arm64	0.05	0.04	-0.01
trusty_amd64	5.83	1.25	-4.58
trusty_armhf	0.13	0.03	-0.1
trusty_i386	0.16	0.04	-0.12
xenial_amd64	50.27	21.35	-28.92
xenial_arm64	1.61	0.29	-1.32
xenial_armhf	1.45	0.38	-1.07
xenial_i386	0.68	0.26	-0.42

July Binary Downloads by rosdistro

Distro	2019 %	2020 %	YoY Change
hydro and earlier	<0.01	<0.01	0.0
indigo (LTS)	5.02	1.18	-3.84
jade	<0.01	<0.01	0.0
kinetic (LTS)	53.06	22.04	-31.02
lunar	0.85	0.18	-0.67
melodic (LTS)	26.71	47.06	20.35
noetic (LTS)	0	4.43	4.43
ardent	0.07	0.01	-0.06
bouncy	0.05	0.03	-0.02
crystal	0.62	0.12	-0.5
dashing LTS	1.51	7.3	5.79
eloquent	0	4.65	4.65
foxy (LTS)	0	2.14	2.14
none	12.1	10.78	-1.32

Source: Apache2, counting only downloads from the main repository (not the testing repository, shadow-fixed, or mirrors)

Public Debian Package Mirrors

- Ireland
- Singapore
- Freiburg (Germany)
- University of Tokyo(Japan)
- Clarkson University (USA)
- University of Maryland (USA)
- Delft University of Technology (The Netherlands)
- Centro Universitário da FEI (Brazil)
- USTC (China)
- Tsinghua University (China)
- Beijing Foreign Studies University (China)

This report does not include data from these mirrors.

Source: http://wiki.ros.org/ROS/Installation/UbuntuMirrors

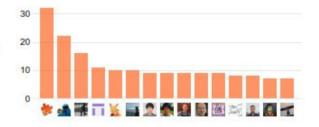
rosdistro activity (~up 43%)

July 24, 2020 - August 24, 2020

Period: 1 month -

Overview			
Active Pull Requests		1 Active Issue	
b 317 Merged Pull Requests	Copen Pull Requests	Closed Issues	① 1 New Issue

Excluding merges, **89 authors** have pushed **317 commits** to master and **321 commits** to all branches. On master, **17 files** have changed and there have been **1,922 additions** and **238 deletions**.



№ 317 Pull requests merged by 84 people

The rosdistro <u>http://github.com/ros/rosdistro</u> is the repository where releases are managed and the main index of publicly announced ROS packages. Most pull requests on this repository are requests for indexing or packaging of ROS packages.

Research use

Total number of papers citing: <u>"ROS: an open-source Robot Operating System"</u> (Quigley et al., 2009)

7410 (26% increase)

Source: Google Scholar 2020-08-24